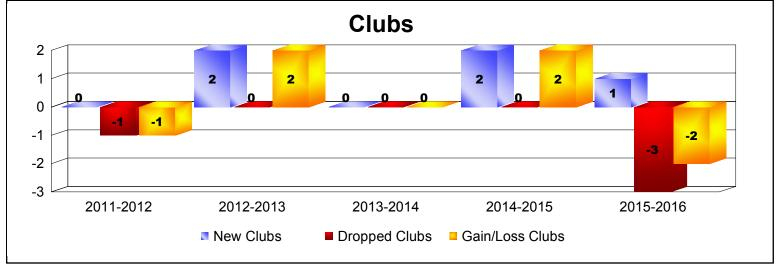
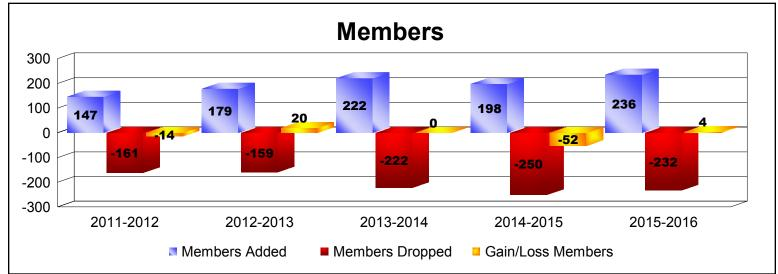
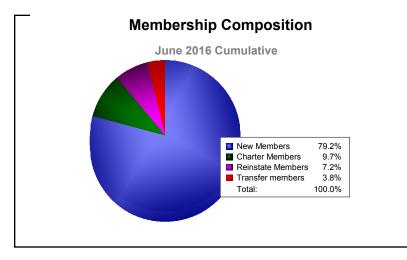
District 4 C3

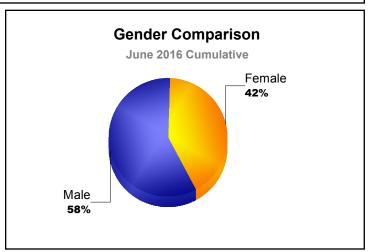
As of June 2016 Cumulative

Year	New Clubs	Dropped Clubs	Gain/ Loss Clubs	New Members	Charter Members	Reinstate Members	Transfer Members	Total Member Added	Total Members Dropped	Gain/ Loss Members
2011-2012	0	-1	-1	131	0	7	9	147	-161	-14
2012-2013	2	0	2	108	51	9	11	179	-159	20
2013-2014	0	0	0	186	1	23	12	222	-222	0
2014-2015	2	0	2	117	54	22	5	198	-250	-52
2015-2016	1	-3	-2	187	23	17	9	236	-232	4
Average	1	-1	0	146	26	16	9	196	-205	-8









MBR0065 Page 1 of 1 9/15/2016 10:41:00AM